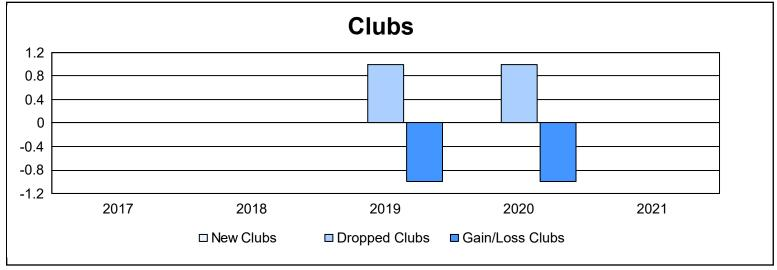
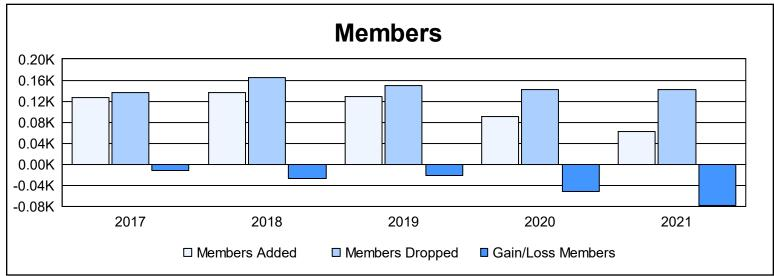
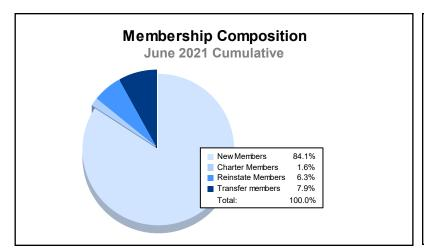
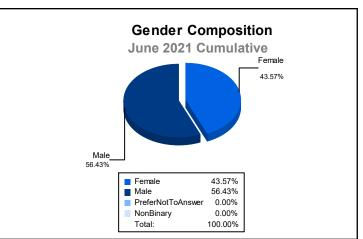
District A 5 As of June 2021 Cumulative

Year	New Clubs	Dropped Clubs	Gain/ Loss Clubs	New Members	Charter Members	Reinstate Members	Transfer Members	Total Member Added	Total Members Dropped	Gain/ Loss Members
2016-2017	0	0	0	116	0	5	5	126	137	-11
2017-2018	0	0	0	115	0	10	12	137	165	-28
2018-2019	0	1	-1	108	0	9	11	128	149	-21
2019-2020	0	1	-1	76	1	4	9	90	142	-52
2020-2021	0	0	0	53	1	4	5	63	142	-79
Average	0	0	0	94	0	6	8	109	147	-38









MBR0065 Page 2 of 2 5/10/2022 2:54:31AM